

date 08/23/2012

page 1 of 3

MODEL: PJ-074-SMT | **DESCRIPTION:** DC POWER JACK

FEATURES

- 3 conductor
- no internal switches
- · gold flash



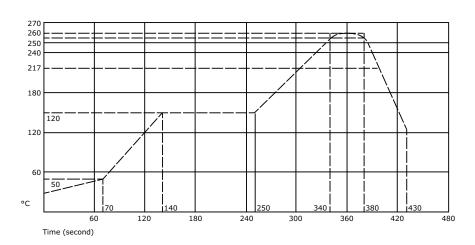


SPECIFICATIONS

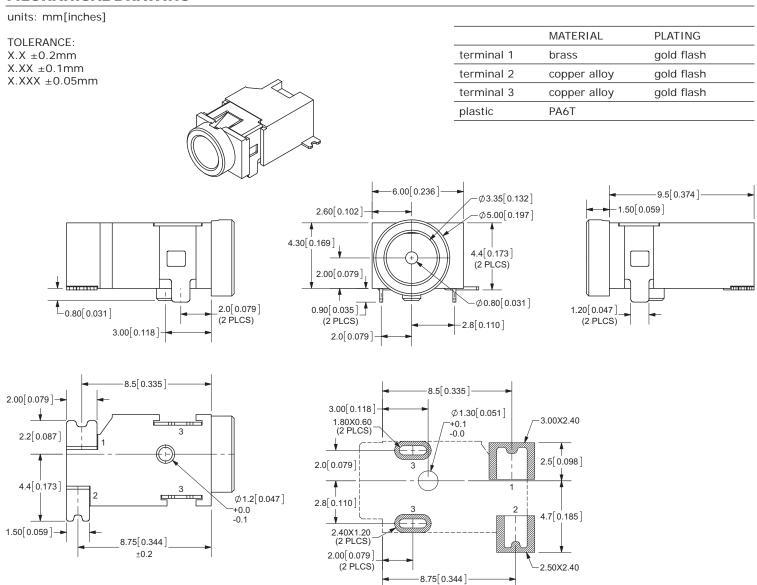
parameter	conditions/description	min	typ	max	units
rated input voltage			16		Vdc
rated input current				2	А
contact resistance	between terminal and mating plug between terminal in a closed circuit*			50 30	mΩ
insulation resistance	at 500 Vdc	100			ΜΩ
voltage withstand	at 50/60Hz for 1 minute			500	Vac
insertion/withdrawl force		0.3		3	kg
terminal strength	any direction for 10 seconds			500	g
operating temperature		-25		85	°C
life			5,000		cycles

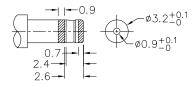
SOLDERABILITY

parameter	conditions/description	min	typ	max	units
reflow soldering	see reflow profile	255	260	265	°C

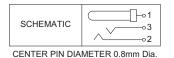


MECHANICAL DRAWING





MATING PLUG Jack Insertion Depth: 7.2mm



PCB LAYOUT TOP VIEW

CUI Inc | MODEL: PJ-074-SMT | DESCRIPTION: DC POWER JACK

REVISION HISTORY

rev.	description	date
1.0	initial release	08/23/2012

The revision history provided is for informational purposes only and is believed to be accurate.



Headquarters 20050 SW 112th Ave. Tualatin, OR 97062 **800.275.4899**

Fax 503.612.2383 **cui**.com techsupport@cui.com

CUI offers a one (1) year limited warranty. Complete warranty information is listed on our website.

CUI reserves the right to make changes to the product at any time without notice. Information provided by CUI is believed to be accurate and reliable. However, no responsibility is assumed by CUI for its use, nor for any infringements of patents or other rights of third parties which may result from its use.